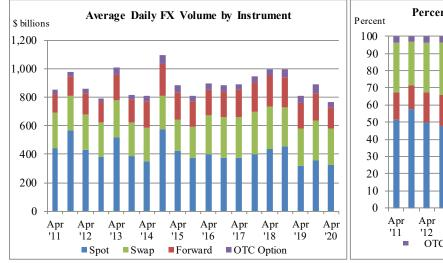
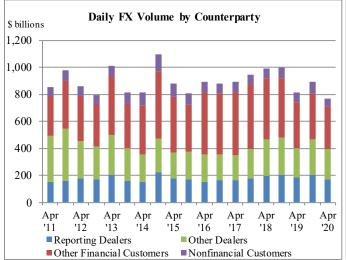


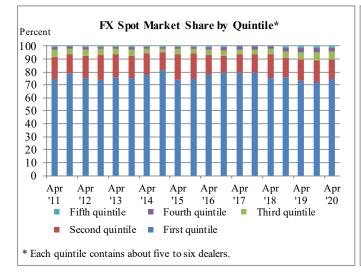
Foreign Exchange Committee Releases FX Volume Survey Results

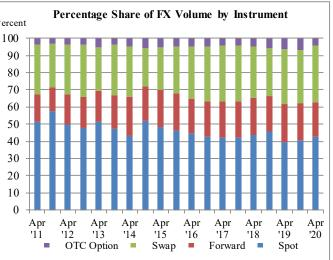
New York, August 10, 2020 – The Foreign Exchange Committee today released the results of its 32nd Survey of North American Foreign Exchange Volume. Key findings of the April 2020 survey are featured below.

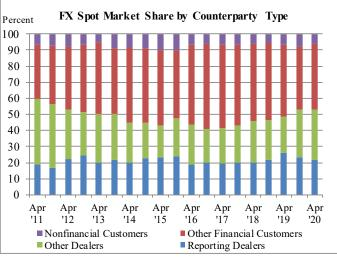
- Average daily volume in total over-the-counter (OTC) foreign exchange instruments (including spot, outright forward, foreign exchange swap, and option transactions) was \$764.6 billion in April 2020. The average daily volume during the April 2020 survey period was 14.0 percent lower than in the October 2019 survey period, and volumes declined by 5.7 percent when compared to the prior year.
- Average daily volume decreased from the October 2019 survey in spot, forward, swap, and OTC options by 9.3, 20.4, 9.2, and 43.7 percent, respectively. Year-over-year, average daily volumes decreased in forward (-14.4 percent), swap (-2.9 percent), and OTC option (-35.3 percent) transactions while spot volume increased by 1.8 percent.
- Turnover reported by "Reporting Dealers", "Other Dealers", "Other Financial Customers", and "Nonfinancial Customers" decreased by 16.4, 14.1, 9.4, and 27.6 percent respectively since October 2019.
- Since the October 2019 survey period, the largest decreases in volume across all instruments by currency pair occurred in GBP/USD (\$34.8 billion decrease). Year-over-year, the EUR/USD pair saw the largest decrease in transaction value, with a yearly total decrease of \$7.9 billion across all instruments. The largest increase in volume since the prior survey was in the EUR/CHF pair (total increase of \$2.0 billion), while the largest yearly volume increase was in the USD/CHF pair (total increase of \$3.1 billion).

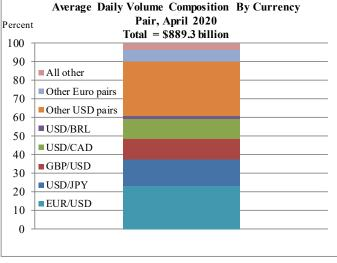












The survey was developed in order to provide the market with frequent information on the size and structure of foreign exchange activity in North America. To achieve a representative survey, the Committee invited 21 leading financial institutions active in the North American foreign exchange market to contribute data on the level of turnover during the month of April 2020. The Committee also collaborated with the United Kingdom's Foreign Exchange Joint Standing Committee (FXJSC), the Singapore Foreign Exchange Market Committee (SFEMC), the Tokyo Foreign Exchange Market Committee (TFEMC), the Canadian Foreign Exchange Committee (CFEC), and the Australian Foreign Exchange Committee (AFXC), which conducted similar surveys for the U.K., Singaporean, Japanese, Canadian, and Australian markets, respectively, over the same period. The FXJSC, SFEMC, CFEC, and AFXC are releasing their survey results today. The TFEMC released its results on August 6, 2020.

For the purposes of the survey, turnover is defined as the gross value of all new deals entered into during the reporting period and is measured in terms of the notional amount of the contracts. Survey data are broken out by four foreign exchange instruments, 13 currency pairs, 4 counterparty types, and 5 execution methods and are reported both in terms of daily average and total monthly volume. The reporting basis for the survey is the location of the price-setting dealer. While similar in nature, the survey is not comparable to the Bank for International Settlements' Triennial Central Bank Survey of Foreign Exchange and Derivatives Market Activity, given the differences in the reporting methodologies.

The Foreign Exchange Committee is composed of individuals from institutions that participate actively in the foreign exchange markets as well as other financial markets worldwide. The Committee's objectives include 1) serving as a forum for the discussion of best practices and technical issues in the foreign exchange market, 2) fostering improvements in risk management in the foreign exchange market by offering recommendations and guidelines, and 3) enhancing the legal certainty of foreign exchange contracts through the development of standard documentation. The Committee was formed in 1978 under the sponsorship of the Federal Reserve Bank of New York. The Committee is not part of the Federal Reserve Bank of New York. Any views expressed by the Foreign Exchange Committee do not necessarily represent the views of the Federal Reserve Bank of New York or the Federal Reserve System.

The results of this survey, together with the list of reporting dealers and explanatory notes, are available at <http://www.newyorkfed.org/fxc/volumesurvey>

The results of the other surveys are also available as follows:

The Foreign Exchange Joint Standing Committee's survey for the U.K. market: http://www.bankofengland.co.uk/markets/forex/fxjsc/index.htm

The Singapore Foreign Exchange Market Committee's survey for the Singaporean market: http://www.sfemc.org/statistics.asp

The Tokyo Foreign Exchange Market Committee's survey for the Japanese market: http://www.fxcomtky.com/index_e.html

The Canadian Foreign Exchange Committee's survey for the Canadian market: http://www.cfec.ca/fx_volume.html

The Australian Foreign Exchange Committee's survey for the Australian market: http://www.rba.gov.au/afxc/statistics/