

Economic Advisory Panel Meeting Federal Reserve Bank of New York May 22, 2013

Peter Hooper, Managing Director
Chief Economist, Deutsche Bank Securities
peter.hooper@db.com
+1 (212) 250-7352

All prices are those current at the end of the previous trading session unless otherwise indicated. Prices are sourced from local exchanges via Reuters, Bloomberg and other vendors. Data is sourced from Deutsche Bank and subject companies. Deutsche Bank does and seeks to do business with companies covered in its research reports. Thus, investors should be aware that the firm may have a conflict of interest that could affect the objectivity of this report. Investors should consider this report as only a single factor in making their investment decision. DISCLOSURES AND ANALYST CERTIFICATIONS ARE LOCATED IN APPENDIX 1. MICA(P) 072/04/2012.

### **Outline**



- Questions addressed:
  - How have QE policies affected financial variables globally?
  - Are advanced economies or emerging economies affected more?
  - Are (international) effects of QE diminishing over time?
  - Whose QE matters most (Fed, ECB, BOJ)?
  - What are implications for exit from QE?
- Brief literature survey
- Event study analysis
- Principal component analysis
- Conclusions

### **Previous empirical findings**



- Considered: IMF Spillover Reports (2011, 2012), Fed studies by Neely (2012), Glick and Leduc (2013).
- Found: QE has significant negative effect on bond yields across countries and on currencies (trade-weighted dollar depreciation)
- Not much granularity on AEs vs EMs, but EM's especially sensitive to Fed's QE1, much less so to QE2: impact of QEs declining over time.
- Based primarily on event study analysis, focusing on QE1, QE2, Twist, forward guidance (Pre QE3).

### Breaking some new ground



- Event studies of QE3 and forward guidance since QE3, with focus across countries on Advanced Economies and Emerging Economies
  - Consider behavior of key variables around Q3-related communications.
- Principal components analysis, with focus across international asset classes and across QEs
  - Assess behavior of co-movement of global financial variables during QE periods

### **Event Study: Impact of QE3 Announcement Sept 13 2012**



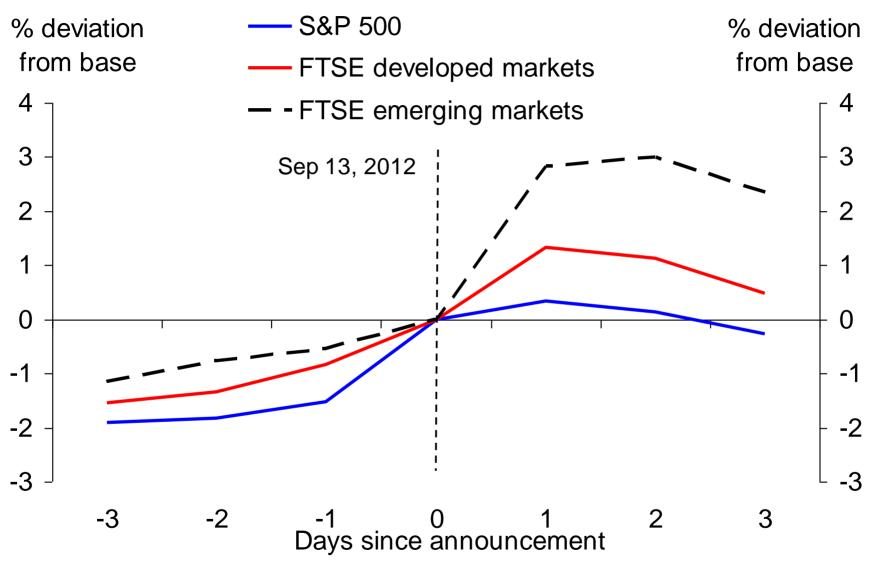
	One day changes		
13-Sep-12	Benchmark govt bond yield declined	Stock market rose	Currency appreciated against dollar
US	*	* * *	*
UK		* * *	* * *
Japan	* * *	* * *	
Germany		* * *	* * *
Italy		* * *	* * *
Brazil	*	* * *	
China		*	* * *
Korea		* * *	* * *
Mexico	*	*	*

Source: Haver Analytics, DB Global Markets Research

<sup>Denotes change in expected direction but not in top 15% of daily changes during 2005-2012
Denotes change in expected direction exceeding 85% of daily changes during 2005-2012</sup> 

### Reaction of stock markets to QE3 announcement



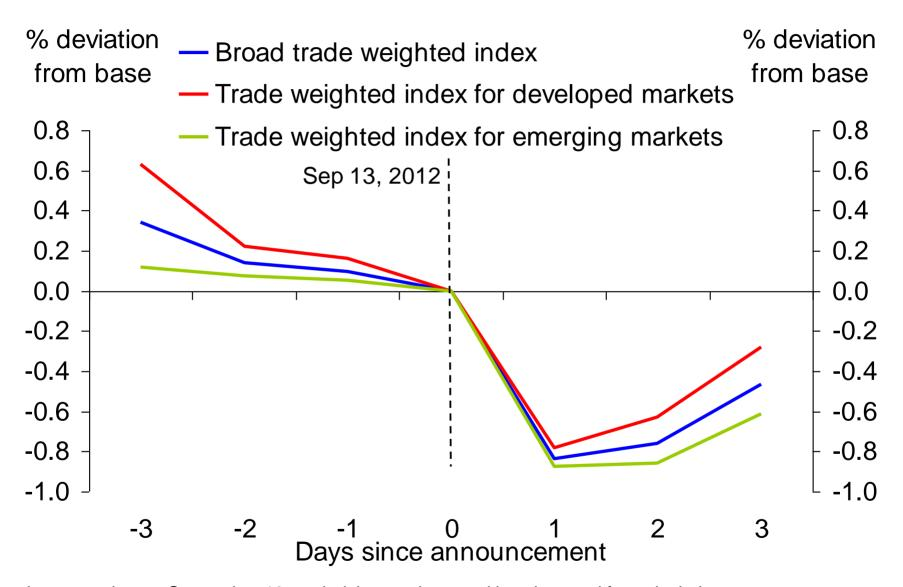


<sup>\*</sup>Base is value at close on September 13; underlying market trend is subtracted from deviation.

Source: Haver Analytics, DB Global Markets Research

### Reaction of exchange rates to QE3 announcement





<sup>\*</sup>Base is noon value on September 13; underlying market trend is subtracted from deviation.

Source: Haver Analytics, DB Global Markets Research

### **Event Study: Impact of December FOMC minutes**



	One day changes		
03-Jan-13	Benchmark govt bond yield rose	Stock market fell	Currency depreciated against dollar
US	* * *	*	*
UK	* * *		* * *
Japan	* * *		* * *
Germany	* * *		*
Italy	*		*
Brazil	*		
China	*		
Korea		*	
Mexico	*		

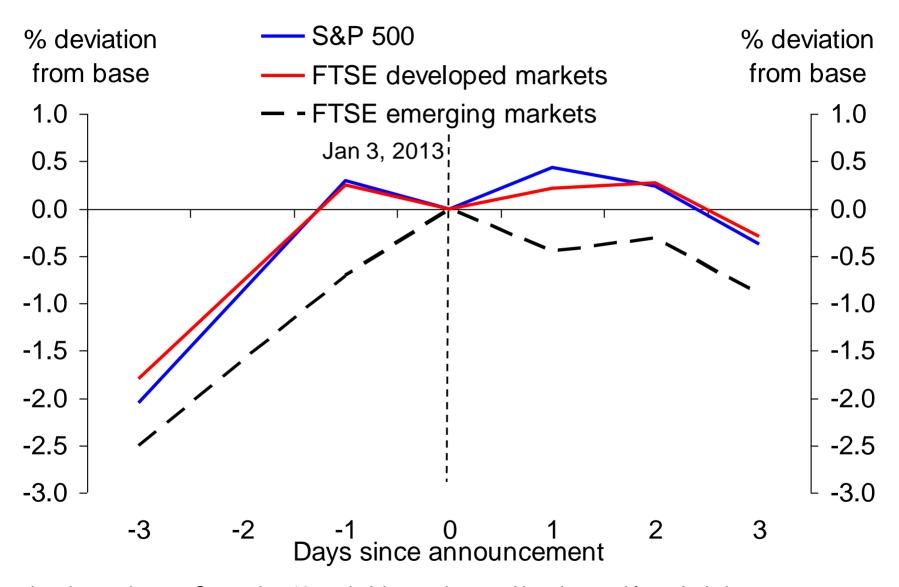
Denotes change in expected direction but not greater than 85% of daily changes during 2005-2012

Source: Haver Analytics, DB Global Markets Research

<sup>\*\*\*</sup> Denotes change in expected direction exceeding 85% of daily changes during 2005-2012

### Reaction of stock markets to December minutes



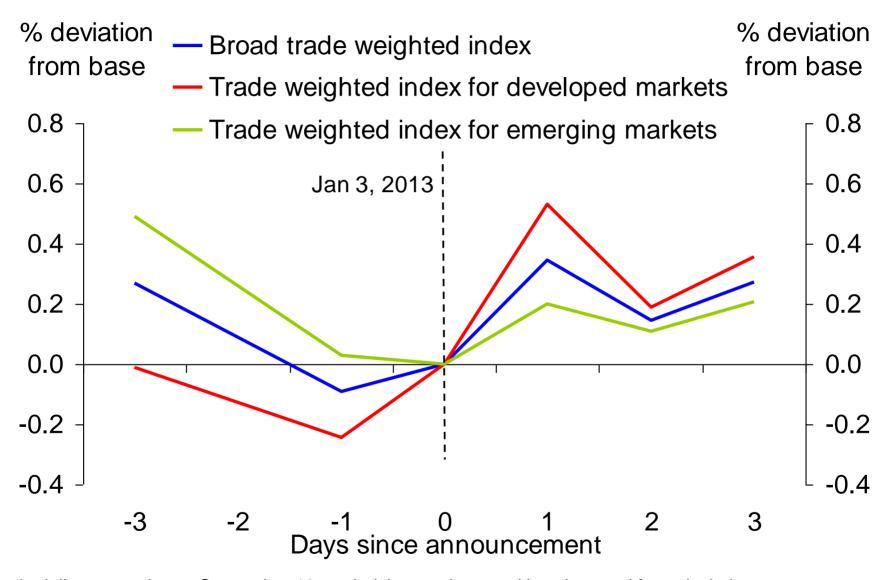


<sup>\*</sup>Base is value at close on September 13; underlying market trend is subtracted from deviation.

Source: Haver Analytics, DB Global Markets Research

### Reaction of exchange rates to December minutes





Base is daily noon value on September 13; underlying market trend is subtracted from deviation.

Source: Haver Analytics, DB Global Markets Research

### **Event Study Analysis: Summary of findings**



- QE3 announcement effects:
  - Not much effect on foreign bond yields (anticipated earlier?)
  - Significant positive effect on stock markets globally, especially EMs;
  - Negative effect on dollar vs. most currencies
  - Negative spillover to EM via currency appreciation at least partly offset by positive spillover via stocks
- Guidance on costs/limits of QE3 (December minutes):
  - Positive effect on bond yields of AEs
  - Transitory negative impact on stock markets globally
  - Positive effect on dollar vs. most currencies, especially AEs

### **Principal components analysis**



### Variables included:

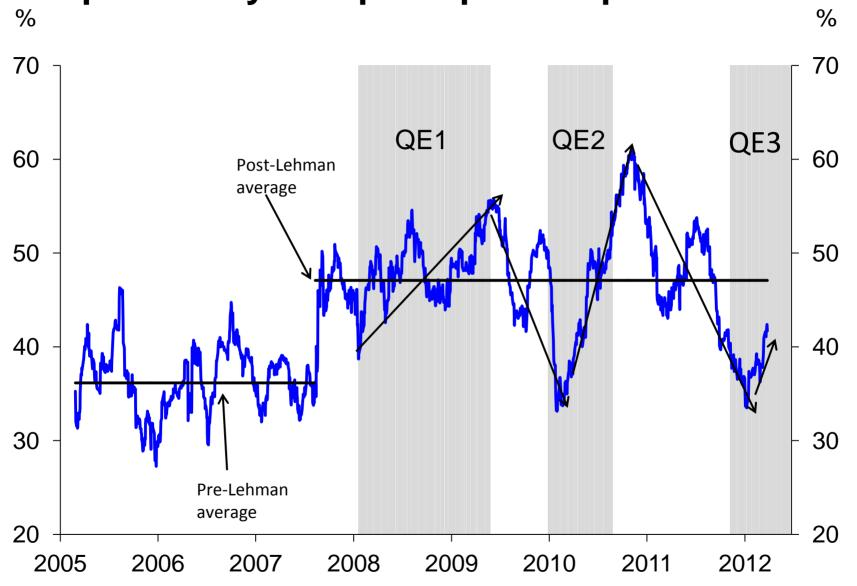
1. US 10-yr Treas yld
2. US Hi-yld bond rate
3. S&P 500
4. Trd wtd Dollar index
5. FTSE DM
6. FTSE EM
7. EMBI
8. Crude Oil (Brent)
9. CRB Commodity

Analysis considered average daily variation over three-month windows

Source: Haver Analytics, Bloomberg Financial LP, DB Global Markets Research

# Share of variation in global financial variables explained by first principal component





# Percentage of variation explained by first component declines with subsequent QEs



	% of variation explained by first component
QE1	43%
QE2	40%
QE3	39%

## Correlation of first principal component with asset returns

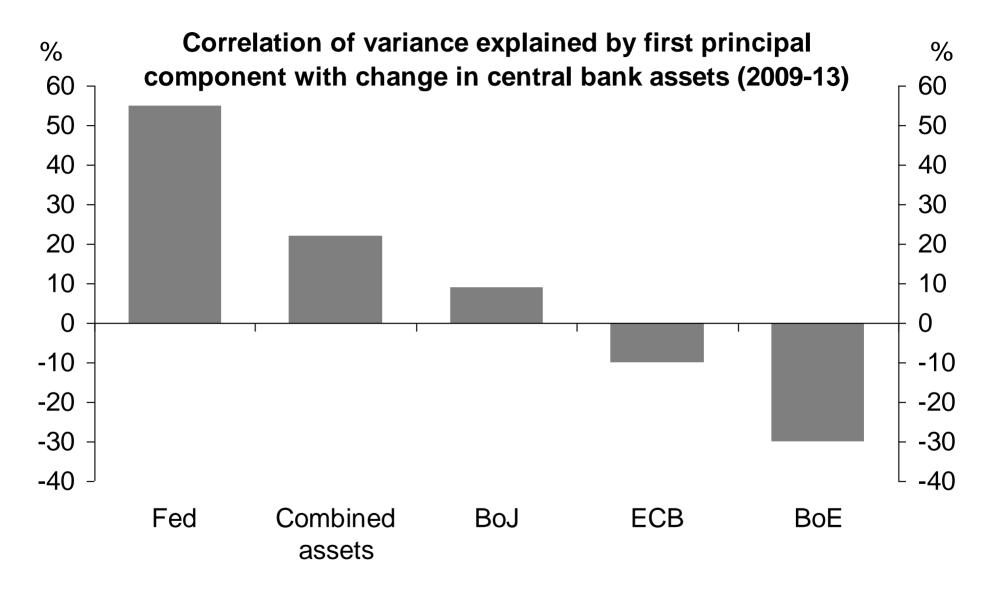


	QE1	QE2	QE3
1. US 10-yr Treas yld	-0.37	-0.37	-0.72
2. US Hi-yld bond rate	-0.21	-0.19	-0.41
3. S&P 500	0.76	0.79	0.82
4. Trd wtd Dollar index	-0.51	-0.62	-0.51
4. ITU WIU DONAI IIIUEX	-0.31	-0.02	-0.31
5. FTSE DM	0.90	0.89	0.90
6. FTSE EM	0.86	0.83	0.75
7. EMBI	0.58	0.49	0.10
8. Crude Oil	0.71	0.64	0.56
o. orace on	0.71	0.07	0.00
9. CRB Commodity	0.60	0.45	0.27

Source: Haver Analytics, Bloomberg Financial LP, DB Global Markets Research

# Fed QE has dominated QEs of other central banks in influencing global financial variables







### Principal components analysis: Summary of findings

- The correlation of returns across asset classes globally has risen during periods of Fed balance sheet expansion, declined during periods of balance sheet stability.
- This rise in risk-on, risk-off co-movements in global financial markets has been on top of a general rise in correlations since the financial crisis.
- These correlations have diminished slightly with successive QEs.
- EM and commodity market correlations with the common factor have diminished more noticeably with successive QEs, confirming and extending earlier findings that EM sensitivity to QE has declined over time.
- Fed's QE has been much more important than those of other major central banks in influencing correlations among global financial variables.



What are the effects of QE on financial variables in other countries?

**Conclusions** 

• In order of importance: (1) positive for stock markets globally, (2) dollar depreciation against most currencies, (3) reduces government bond yields, though less so globally than found in earlier studies.

Are advanced economies or emerging economies affected more?

• EMs have been more sensitive than AEs, but may not be so on exit Are (international) effects of QE diminishing over time?

Yes for EMs, not so for US and AEs

Whose QE matters most (Fed, ECB, BOJ)?

Fed's QEs have been dominant

What are implications for exit from QE?

- Ending QE desirable to return markets to more normal functioning-returns driven by asset specific fundamentals, not cross correlations
- But, abrupt or rapid exit, especially in balance sheet contraction, could be costly for ROW, given extent to which returns in EM and other credit markets may have been driven beyond fundamentals.





### Peter Hooper

Managing Director, Chief Economist
Deutsche Bank Securities, Inc.
+1 (212) 250-7352
peter.hooper@db.com

- Peter Hooper joined Deutsche Bank Securities in 1999 as Chief US Economist. He became Chief Economist and co-head of global economics in 2006. Prior to joining Deutsche Bank, Hooper enjoyed a distinguished 26-year career at the Federal Reserve Board in Washington, D.C. While rising to senior levels of the Fed staff, he held numerous positions, including as an economist on the FOMC. Hooper and his team produce weekly and quarterly publications for Deutsche Bank with a focus on US and global economic developments and Fed policy; he also comments on US and global economic and financial developments in the news media.
- Hooper currently serves as a member of the Economic Advisory Panel of the Federal Reserve Bank of New York, a member and former chairman of the Economic Advisory Committee of the American Bankers Association, a founding member of the US Monetary Policy Forum, a member of the Economic Leadership Council for the University of Michigan, and a member of the Forecasters' Club of New York. Hooper earned a BA in Economics (cum laude) from Princeton University and an MA and Ph.D. in Economics from University of Michigan. He has published numerous books, journal articles, and reviews on economics and policy analysis.

### Appendix 1



#### **Analyst Certification**

The views expressed in this report accurately reflect the personal views of the undersigned lead analyst about the subject issuers and the securities of those issuers. In addition, the undersigned lead analyst has not and will not receive any compensation for providing a specific recommendation or view in this report.

**Peter Hooper** 

#### **Regulatory Disclosures**

1. Important Additional Conflict Disclosures

Aside from within this report, important conflict disclosures can also be found at https://gm.db.com/equities under the "Disclosures Lookup" and "Legal" tabs. Investors are strongly encouraged to review this information before investing.

2. Short-Term Trade Ideas

Deutsche Bank equity research analysts sometimes have shorter-term trade ideas (known as SOLAR ideas) that are consistent or inconsistent with Deutsche Bank's existing longer term ratings. These trade ideas can be found at the SOLAR link at http://gm.db.com.

3. Country-Specific Disclosures

Australia and New Zealand: This research, and any access to it, is intended only for "wholesale clients" within the meaning of the Australian Corporations Act and New Zealand Financial Advisors Act respectively.

Brazil: The views expressed above accurately reflect personal views of the authors about the subject company(ies) and its(their) securities, including in relation to Deutsche Bank. The compensation of the equity research analyst(s) is indirectly affected by revenues deriving from the business and financial transactions of Deutsche Bank. In cases where at least one Brazil based analyst (identified by a phone number starting with +55 country code) has taken part in the preparation of this research report, the Brazil based analyst whose name appears first assumes primary responsibility for its content from a Brazilian regulatory perspective and for its compliance with CVM Instruction # 483.

EU countries: Disclosures relating to our obligations under MiFiD can be found at

http://www.globalmarkets.db.com/riskdisclosures.

Japan: Disclosures under the Financial Instruments and Exchange Law: Company name - Deutsche Securities Inc. Registration number - Registered as a financial instruments dealer by the Head of the Kanto Local Finance Bureau (Kinsho) No. 117. Member of associations: JSDA, Type II Financial Instruments Firms Association, The Financial Futures Association of Japan, Japan Investment Advisers Association. This report is not meant to solicit the purchase of specific financial instruments or related services. We may charge commissions and fees for certain categories of investment advice, products and services. Recommended investment strategies, products and services carry the risk of losses to principal and other losses as a result of changes in market and/or economic trends, and/or fluctuations in market value. Before deciding on the purchase of financial products and/or services, customers should carefully read the relevant disclosures, prospectuses and other documentation. "Moody's", "Standard & Poor's", and "Fitch" mentioned in this report are not registered credit rating agencies in Japan unless "Japan" or "Nippon" is specifically designated in the name of the entity.

Malaysia: Deutsche Bank AG and/or its affiliate(s) may maintain positions in the securities referred to herein and may from time to time offer those securities for purchase or may have an interest to purchase such securities. Deutsche Bank may engage in transactions in a manner inconsistent with the views discussed herein. Russia: This information, interpretation and opinions submitted herein are not in the context of, and do not constitute, any appraisal or evaluation activity requiring a license in the Russian Federation.

**Risks to Fixed Income Positions** 

Macroeconomic fluctuations often account for most of the risks associated with exposures to instruments that promise to pay fixed or variable interest rates. For an investor that is long fixed rate instruments (thus receiving these cash flows), increases in interest rates naturally lift the discount factors applied to the expected cash flows and thus cause a loss. The longer the maturity of a certain cash flow and the higher the move in the discount factor, the higher will be the loss. Upside surprises in inflation, fiscal funding needs, and FX depreciation rates are among the most common adverse macroeconomic shocks to receivers. But counterparty exposure, issuer creditworthiness, client segmentation, regulation (including changes in assets holding limits for different types of investors), changes in tax policies, currency convertibility (which may constrain currency conversion, repatriation of profits and/or the liquidation of positions), and settlement issues related to local clearing houses are also important risk factors to be considered. The sensitivity of fixed income instruments to macroeconomic shocks may be mitigated by indexing the contracted cash flows to inflation, to FX depreciation, or to specified interest rates – these are common in emerging markets. It is important to note that the index fixings may — by construction — lag or mis-measure the actual move in the underlying variables they are intended to track. The choice of the proper fixing (or metric) is particularly important in swaps markets, where floating coupon rates (i.e., coupons indexed to a typically short-dated interest rate reference index) are exchanged for fixed coupons. It is also important to acknowledge that funding in a currency that differs from the currency in which the coupons to be received are denominated carries FX risk. Naturally, options on swaps (swaptions) also bear the risks typical to options in addition to the risks related to rates movements.



#### **Global Disclaimer**

The information and opinions in this report were prepared by Deutsche Bank AG or one of its affiliates (collectively "Deutsche Bank"). The information herein is believed to be reliable and has been obtained from public sources believed to be reliable. Deutsche Bank makes no representation as to the accuracy or completeness of such information.

Deutsche Bank may engage in securities transactions, on a proprietary basis or otherwise, in a manner **inconsistent** with the view taken in this research report. In addition, others within Deutsche Bank, including strategists and sales staff, may take a view that is **inconsistent** with that taken in this research report. Opinions, estimates and projections in this report constitute the current judgement of the author as of the date of this report. They do not necessarily reflect the opinions of Deutsche Bank and are subject to change without notice. Deutsche Bank has no obligation to update, modify or amend this report or to otherwise notify a recipient thereof in the event that any opinion, forecast or estimate set forth herein, changes or subsequently becomes inaccurate. Prices and availability of financial instruments are subject to change without notice. This report is provided for informational purposes only. It is not an offer or a solicitation of an offer to buy or sell any financial instruments or to participate in any particular trading strategy. Target prices are inherently imprecise and a product of the analyst judgement.

As a result of Deutsche Bank's March 2010 acquisition of BHF-Bank AG, a security may be covered by more than one analyst within the Deutsche Bank group. Each of these analysts may use differing methodologies to value the security; as a result, the recommendations may differ and the price targets and estimates of each may vary widely.

In August 2009, Deutsche Bank instituted a new policy whereby analysts may choose not to set or maintain a target price of certain issuers under coverage with a Hold rating. In particular, this will typically occur for "Hold" rated stocks having a market cap smaller than most other companies in its sector or region. We believe that such policy will allow us to make best use of our resources. Please visit our website at http://gm.db.com to determine the target price of any stock. The financial instruments discussed in this report may not be suitable for all investors and investors must make their own informed investment decisions. Stock transactions can lead to losses as a result of price fluctuations and other factors. If a financial instrument is denominated in a currency other than an investor's currency, a change in exchange rates may adversely affect the investment. Past performance is not necessarily indicative of future results. Deutsche Bank may with respect to securities covered by this report, sell to or buy from customers on a principal basis, and consider this report in deciding to trade on a proprietary basis. Unless governing law provides otherwise, all transactions should be executed through the Deutsche Bank entity in the investor's home jurisdiction. In the U.S. this report is approved and/or distributed by Deutsche Bank Securities Inc., a member of the NYSE, the NASD, NFA and SIPC. In Germany this report is approved and/or communicated by Deutsche Bank AG Frankfurt authorized by the BaFin. In the United Kingdom this report is approved and/or communicated by Deutsche Bank AG London, a member of the London Stock Exchange and regulated by the Financial Services Authority for the conduct of investment business in the UK and authorized by the BaFin. This report is distributed in Hong Kong by Deutsche Bank AG, Hong Kong Branch, in Korea by Deutsche Securities Korea Co. This report is distributed in Singapore by Deutsche Bank AG, Singapore Branch, and recipients in Singapore of this report are to contact Deutsche Bank AG, Singapore Branch in respect of any matters arising from, or in connection with, this report. Where this report is issued or promulgated in Singapore to a person who is not an accredited investor, expert investor or institutional investor (as defined in the applicable Singapore laws and regulations), Deutsche Bank AG, Singapore Branch accepts legal responsibility to such person for the contents of this report. In Japan this report is approved and/or distributed by Deutsche Securities Inc. The information contained in this report does not constitute the provision of investment advice. In Australia, retail clients should obtain a copy of a Product Disclosure Statement (PDS) relating to any financial product referred to in this report and consider the PDS before making any decision about whether to acquire the product. Deutsche Bank AG Johannesburg is incorporated in the Federal Republic of Germany (Branch Register Number in South Africa: 1998/003298/10), Additional information relative to securities, other financial products or issuers discussed in this report is available upon request. This report may not be reproduced, distributed or published by any person for any purpose without Deutsche Bank's prior written consent. Please cite source when quoting.

Copyright © 2012 Deutsche Bank AG