

Forecast Notes

Jan Hatzius

Chief Economist

Jan.Hatzius@gs.com

212-902-0394

May 23, 2013

Goldman Sachs Global Economics, Commodities and Strategy Research

Investors should consider this report as only a single factor in making their investment decision. For Reg AC certification and other important disclosures, see the Disclosure Appendix, or go to www.gs.com/research/hedge.html.

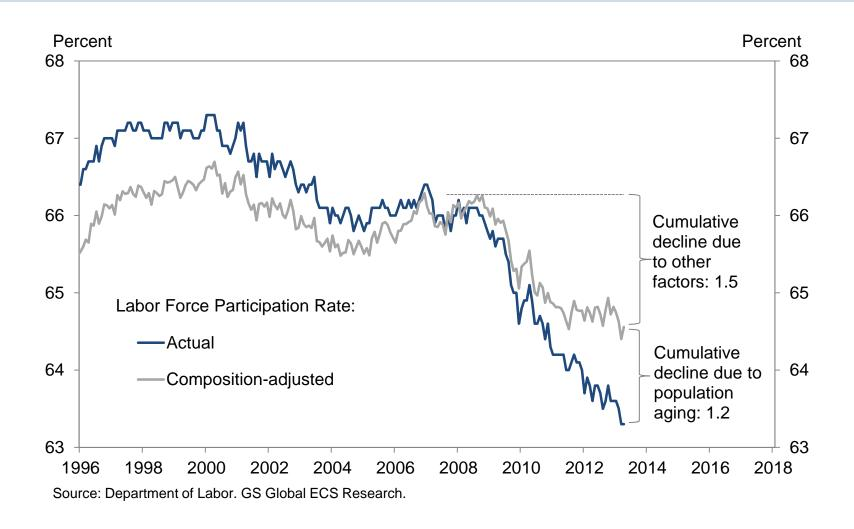


Labor Market Slack How Much Labor Market Improvement?



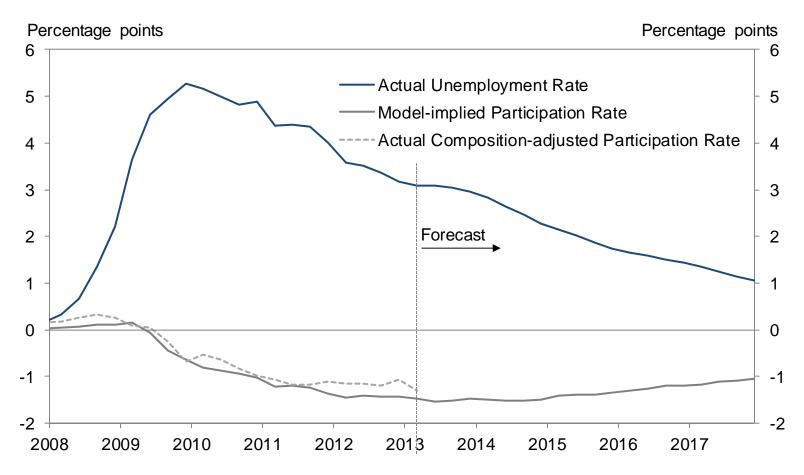


Labor Market Slack Demographics Explain 1.2pt Participation Drop





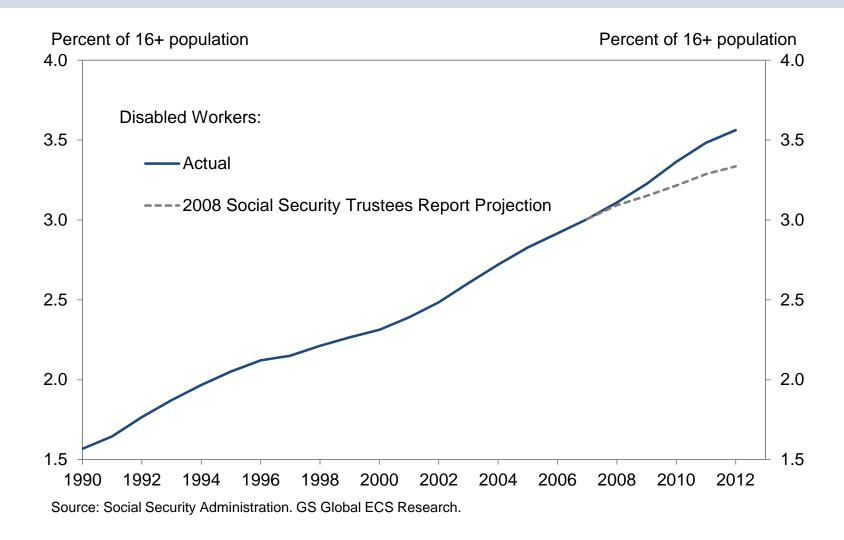
Labor Market Slack The Cycle Explains the Remainder



Source: Department of Labor. GS Global ECS Research.

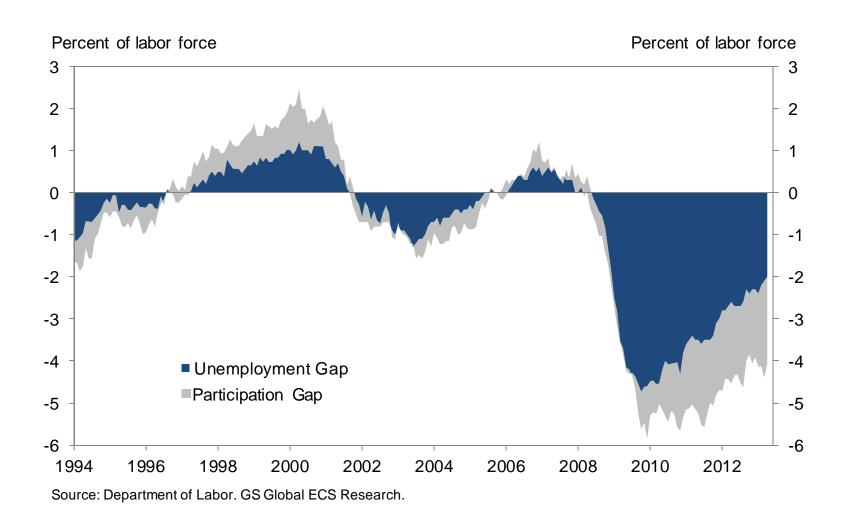


Labor Market Slack SSDI Hysteresis Effect Looks Small So Far





Labor Market Slack Employment Is Still Far Below Potential





Labor Market MomentumPayrolls Are at the Top End of the Range...

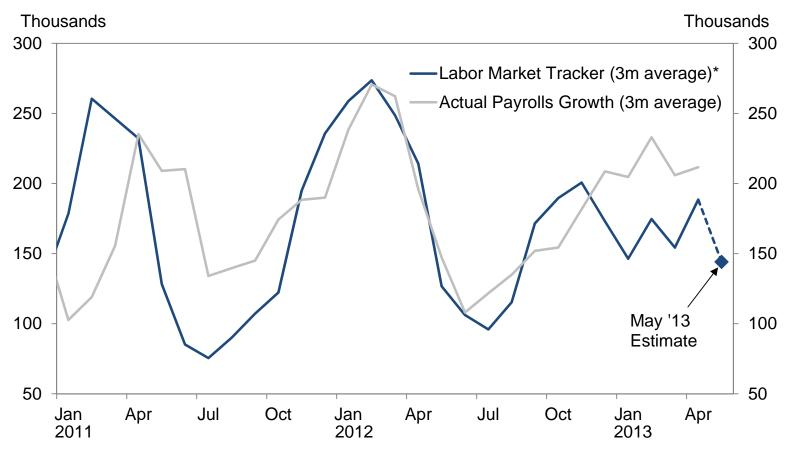
				Reference	Implied
Indicator	Group	Transformation	Weight*	Month	Payrolls
Layoff Rate	Layoffs	change	-4.7%	Mar-13	252
Payrolls	Employment	change	8.6%	Apr-13	212
Long-Term Unemployment	Unemployment	change	-5.0%	Apr-13	210
Unemployment Rate	Unemployment	change	-6.5%	Apr-13	202
Continuing Claims	Layoffs	change	-7.1%	May-13	177
Hours Worked	Employment	% change	6.3%	Apr-13	168
Insured Unemployment Rate	Layoffs	change	-7.0%	May-13	165
Initial Claims	Layoffs	change	-4.2%	May-13	141
Exhaustion Rate	Layoffs	change	-1.1%	Mar-13	137
Job Availability (Conf Board)	Survey	level	4.8%	Apr-13	132
Job Openings Rate	Hiring	change	2.2%	Mar-13	130
Flows from Nonpart. To Empl.	Hiring	change	1.8%	Apr-13	128
Part-time Workers	Unemployment	change	-3.8%	Apr-13	127
Quits Rate	Hiring	change	1.0%	Mar-13	127
Separations Rate	Layoffs	change	0.0%	Mar-13	127
Hires Rate	Hiring	change	1.0%	Mar-13	125
Participation Rate	Unemployment	change	1.8%	Apr-13	122
Pop/Empl Ratio	Employment	change	6.4%	Apr-13	119
Hard-to-Fill (NFIB)	Survey	level	1.8%	Apr-13	112
HH Employment	Employment	change	6.7%	Apr-13	112
Duration of Unemployment	Unemployment	change	-2.3%	Apr-13	92
Hiring Plans (Manpower)	Hiring	level	3.3%	2013Q2	68
Expectations (Conf Board)	Survey	level	7.0%	Apr-13	54
Hiring Plans (NFIB)	Hiring	level	5.5%	Apr-13	4

^{*} Share of total loadings. Note: Implied payroll growth is expressed as 3m avg.

Source: GS Global ECS Research.



Labor Market Momentum ...And Broader Measures Look More Moderate



^{*} First principal component of key US labor market indicators; scaled to nonfarm payrolls growth. Source: GS Global ECS Research.



*Inflation*Core PCE Is at the Bottom End of the Range

Indicator	Group	Weight*	Reference Month	Last Value (YoY)	Implied Core PCE	Implied Headline PCE
Core PPI	Prices	2.2%	Apr-13	1.70	2.39	
Unit Labor Costs	Wages	4.3%	2013Q1	0.60	2.19	
Import Prices ex-Petroleum	Prices	2.7%	Apr-13	-0.26	2.05	
Michigan 5-year Expectations	Expectations	8.6%	Apr-13	2.90	1.78	
Median CPI	Prices	9.1%	Apr-13	2.06	1.63	
Core CPI	Prices	10.4%	Apr-13	1.70	1.59	
Market-based Core PCE	Prices	9.7%	Mar-13	1.31	1.54	
SPF 10-year Expectations	Expectations	8.3%	2013Q2	2.30	1.50	
Average Hourly Earnings	Wages	2.3%	Apr-13	1.72	1.48	
TIPS-implied 5-10-year Inflation	Expectations	6.8%	Apr-13	2.25	1.41	
Trimmed-mean CPI	Prices	10.4%	Apr-13	1.64	1.37	
Trimmed-mean PCE	Prices	10.0%	Mar-13	1.43	1.15	
Employment Cost Index	Wages	5.5%	2013Q1	1.72	1.14	
Core PCE	Prices	9.8%	Mar-13	1.13	1.13	
Food**	Prices	33.3%	Apr-13	(several)		2.16
Energy***	Prices	20.5%	Apr-13	(several)		1.57
Headline PCE	Prices	6.8%	Mar-13	0.97		0.97

^{*} Share of total loadings. Note: Implied inflation is expressed as year-over-year.

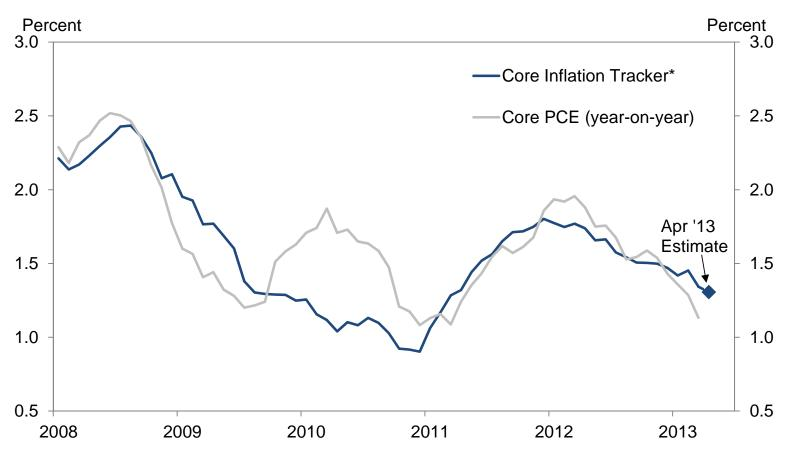
Source: GS Global ECS Research.

^{**} Includes prices paid to farmers, GSCI, CRB-food, wheat, soy, and corn.

^{***} Includes gasoline, natural gas, crude oil, and ethanol.



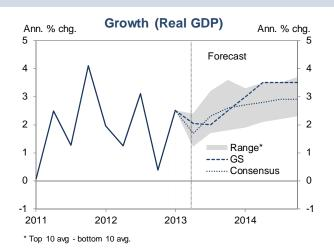
Inflation ...But Broad Measures Have Also Slowed

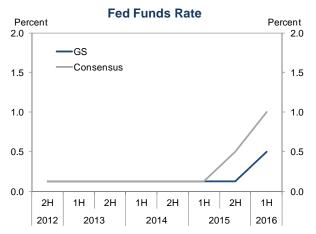


^{*} First principal component of key US inflation indicators; scaled to core PCE growth. Source: GS Global ECS Research.

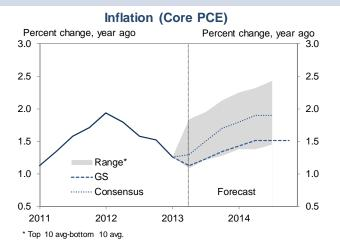


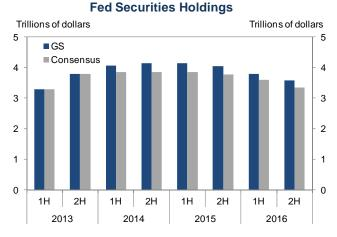
Key US Economic Indicators: GS vs. Consensus





Actual Data





Growth consensus from Blue Chip Consensus Forecasts (April 2013)
Inflation consensus from Bloomberg

Fed consensus from Survey of Primary Dealers (March 2013)

Source: Dept. of Commerce. Bloomberg. FRB New York. GS Global ECS Research.



Disclosure Appendix

I, Jan Hatzius, hereby certify that all of the views expressed in this report accurately reflect my personal views, which have not been influenced by considerations of the firm's business or client relationships.

Global product; distributing entities

The Global Investment Research Division of Goldman Sachs produces and distributes research products for clients of Goldman Sachs on a global basis. Analysts based in Goldman Sachs offices around the world produce equity research on industries and companies, and research on macroeconomics, currencies, commodities and portfolio strategy. This research is disseminated in Australia by Goldman Sachs Australia Pty Ltd (ABN 21 006 797 897); in Brazil by Goldman Sachs do Brasil Corretora de Titulos e Valores Mobiliários S.A.; in Canada by Goldman, Sachs & Co. regarding Canadian equities and by Goldman, Sachs & Co. (all other research); in Hong Kong by Goldman Sachs (Asia) Li.L.C.; in India by Goldman Sachs (India) Securities Private Ltd.; in Japan by Goldman Sachs Japan Co., Ltd.; in the Republic of Korea by Goldman Sachs (Asia) L.L.C., Seoul Branch; in New Zealand by Goldman Sachs New Zealand Limited; in Russia by OOO Goldman Sachs; in Singapore by Goldman Sachs (Singapore) Pte. (Company Number: 198602165W); and in the United States of America by Goldman, Sachs & Co. Goldman Sachs International has approved this research in connection with its distribution in the United Kingdom and European Union.

European Union: Goldman Sachs International, authorized and regulated by the Financial Services Authority, has approved this research in connection with its distribution in the European Union and United Kingdom; Goldman Sachs AG and Goldman Sachs International Zweigniederlassung Frankfurt, regulated by the Bundesanstalt für Finanzdienstleistungsaufsicht, may also distribute research in Germany.

General disclosures

This research is for our clients only. Other than disclosures relating to Goldman Sachs, this research is based on current public information that we consider reliable, but we do not represent it is accurate or complete, and it should not be relied on as such. We seek to update our research as appropriate, but various regulations may prevent us from doing so. Other than certain industry reports published on a periodic basis, the large majority of reports are published at irregular intervals as appropriate in the analyst's judgment.

Goldman Sachs conducts a global full-service, integrated investment banking, investment management, and brokerage business. We have investment banking and other business relationships with a substantial percentage of the companies covered by our Global Investment Research Division. Goldman, Sachs & Co., the United States broker dealer, is a member of SIPC (http://www.sipc.org).

Our salespeople, traders, and other professionals may provide oral or written market commentary or trading strategies to our clients and our proprietary trading desks that reflect opinions that are contrary to the opinions expressed in this research. Our asset management area, our proprietary trading desks and investing businesses may make investment decisions that are inconsistent with the recommendations or views expressed in this research.

The analysts named in this report may have from time to time discussed with our clients, including Goldman Sachs salespersons and traders, or may discuss in this report, trading strategies that reference catalysts or events that may have a near-term impact on the market price of the equity securities discussed in this report, which impact may be directionally counter to the analysts' published price target expectations for such stocks. Any such trading strategies are distinct from and do not affect the analysts' fundamental equity rating for such stocks, which rating reflects a stock's return potential relative to its coverage group as described herein.

We and our affiliates, officers, directors, and employees, excluding equity and credit analysts, will from time to time have long or short positions in, act as principal in, and buy or sell, the securities or derivatives, if any, referred to in this research.

This research is not an offer to sell or the solicitation of an offer to buy any security in any jurisdiction where such an offer or solicitation would be illegal. It does not constitute a personal recommendation or take into account the particular investment objectives, financial situations, or needs of individual clients. Clients should consider whether any advice or recommendation in this research is suitable for their particular circumstances and, if appropriate, seek professional advice, including tax advice. The price and value of investments referred to in this research and the income from them may fluctuate. Past performance is not a guide to future performance, future returns are not guaranteed, and a loss of original capital may occur. Fluctuations in exchange rates could have adverse effects on the value or price of, or income derived from, certain investments.

Certain transactions, including those involving futures, options, and other derivatives, give rise to substantial risk and are not suitable for all investors. Investors should review current options disclosure documents which are available from Goldman Sachs sales representatives or at http://www.theocc.com/about/publications/character-risks.jsp. Transaction costs may be significant in option strategies calling for multiple purchase and sales of options such as spreads. Supporting documentation will be supplied upon request.

In producing research reports, members of the Global Investment Research Division of Goldman Sachs Australia may attend site visits and other meetings hosted by the issuers the subject of its research reports. In some instances the costs of such site visits or meetings may be met in part or in whole by the issuers concerned if Goldman Sachs Australia considers it is appropriate and reasonable in the specific circumstances relating to the site visit or meeting.

All research reports are disseminated and available to all clients simultaneously through electronic publication to our internal client websites. Not all research content is redistributed to our clients or available to third-party aggregators, nor is Goldman Sachs responsible for the redistribution of our research by third party aggregators. For all research available on a particular stock, please contact your sales representative or go to http://360.gs.com.

Disclosure information is also available at http://www.gs.com/research/hedge.html or from Research Compliance, 200 West Street, New York, NY 10282.

© 2013 Goldman Sachs.

No part of this material may be (i) copied, photocopied or duplicated in any form by any means or (ii) redistributed without the prior written consent of The Goldman Sachs Group, Inc.