Exit Strategies from Credit Easing



Spence Hilton
Federal Reserve Bank of New York
January 14, 2010

Disclaimer

The views in this presentation are those of the speaker and do not necessarily reflect the views of the Federal Reserve Bank of New York or the Federal Reserve System.

Topics

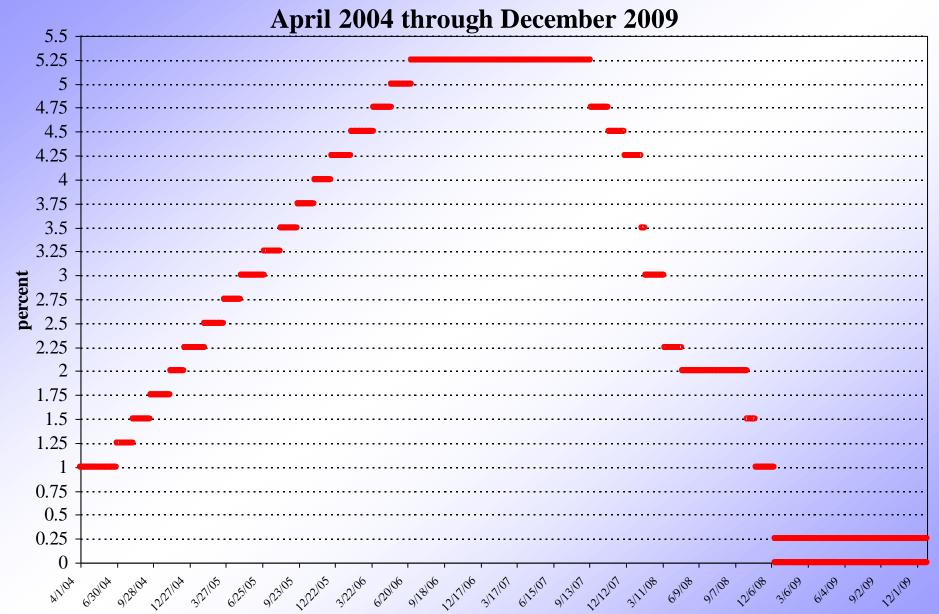
- Background on Historical Operating Procedures and Balance Sheet, and Responses to the Financial Crisis
- Wind down of short-term liquidity facilities
- Aftermath of large-scale asset purchases
- Approach to raising short-term interest rates

Characteristics of Historical Operating Procedures

- •Fed loans and asset purchases directly affect the supply of reserves held by banks at the Fed
 - -Traditional open market operations are Treasury purchases and RPs

- •OMOs are used to keep the federal funds rate around the target set by the FOMC
- •When the Fed could not pay interest on reserves, high levels of excess reserves would drive the rate to 0
 - Reserve levels usually remained close to requirements (i.e., excess reserves low)





Source: FOMC

Representative Pre-Crisis Federal Reserve Balance Sheet, August 2007

(billions of dollars)

Assets		<u>Liabilities</u>	
Treasury Securities	791	Bank reserves	15
RPs	19	Federal Reserve notes	777
PCF loans (Discount Window)	0	Treasury deposits	5
Other Assets	59	Other liabilities and capital	72
Total Assets	869	Total liabilities and capital	869

Policy Responses to the Financial Crisis Beyond Conventional Rate Reductions

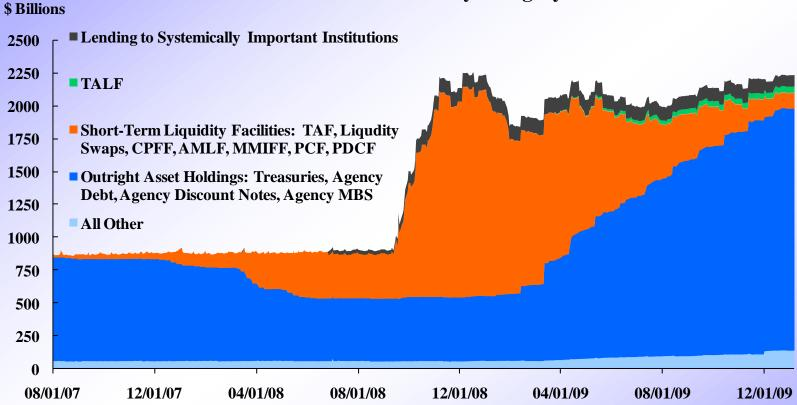
- Extension of short-term liquidity through new and old facilities to alleviate strains in financial markets
 - TAF, FX swaps, PCF, CPFF, AMLF, etc.
- Provide further stimulus through Large Scale Asset Purchases (LSAPs) of longer term assets
 - Agency MBS, Agency debt, and longer term Treasury securities
- Other actions
 - Provide direct support to key credit markets (TALF)
 - Direct lending to systemically important institutions (e.g., AIG)

Reserve Levels, Interest on Reserves, and the Zero Bound

- <u>September 2008</u>: Extensions of short-term loans and, later, LSAPs begin to exceed Fed's ability to neutralize the impact on reserves
- October 2008: Fed started to pay interest on reserves
 - Hoped the interest rate paid on excess reserves would set a floor to market rates
 - Didn't work as hoped once excess reserves reached high levels
- December 2008: Fed reduced the fed funds target rate to zero bound
 - Fed funds target range is 0 to ¼ percent
 - Interest on Excess Reserves (IOER) rate is ¼ percent

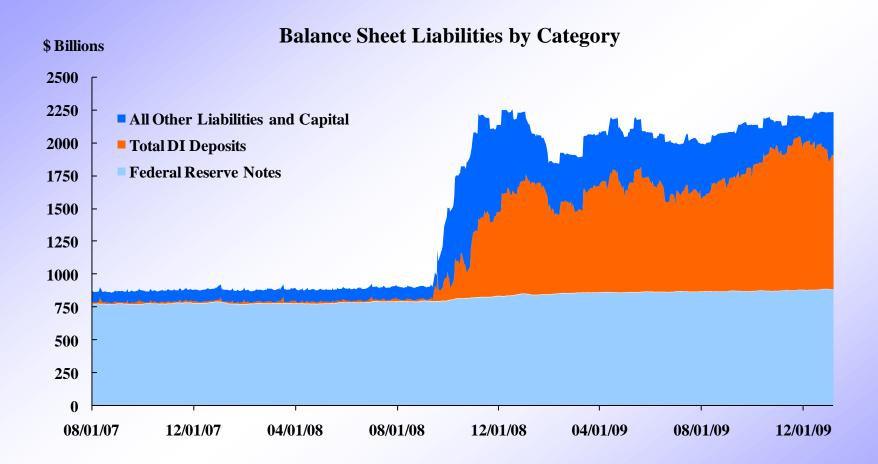
Impacts on the Federal Reserve Balance Sheet

Balance Sheet Assets by Category



Source: Federal Reserve Bank of New York

Impacts on the Federal Reserve Balance Sheet



Source: Federal Reserve Bank of New York

Federal Reserve Balance Sheet December 2009

(billions of dollars)

Assets		<u>Liabilities</u>	
Outright Treasury, Agency,		Bank reserves	1025
and Agency MBS	1845	Federal Reserve notes	890
Short-term lending		Treasury deposits	155
(including PCF and RPs)	120	Other liabilities and capital	167
TALF	48	•	
Lending to Systemically		Total liabilities and capital	2237
Important Institutions	111	To tell titles tilles enter culp tien	
Other assets	113		
Total Assets	2237		

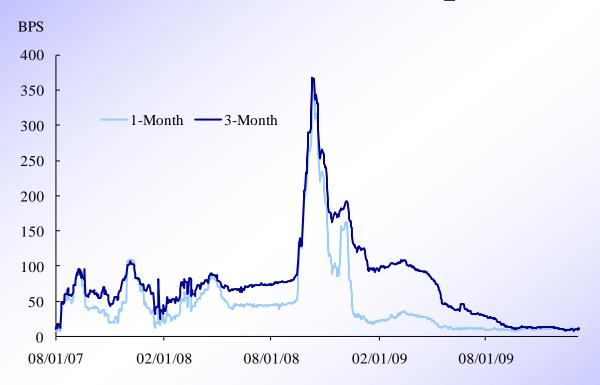
Rebalancing the Balance Sheet

- Timing is conditional on continued improvement in financial and economic conditions
- Wind down of short-term liquidity facilities
- Disposition of assets acquired under the LSAPs
- Implications of policy tightening (raising short-term interest rates)

Wind Down of Short-Term Liquidity Facilities

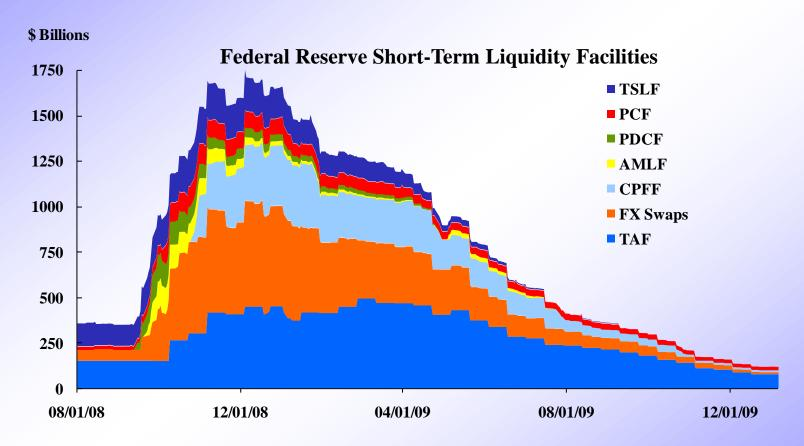
- Priced to be attractive during crisis and uneconomical during normal periods
 - This feature has worked well in generating automatic run-off
- Some facilities must be terminated when conditions are no longer "unusual and exigent"
 - Many scheduled to end on February 1, 2010
 - There could be a permanent role for other facilities, but likely small under normal conditions

US Dollar Libor-OIS Spreads



Source: Bloomberg

Outstanding Balances at Liquidity Facilities

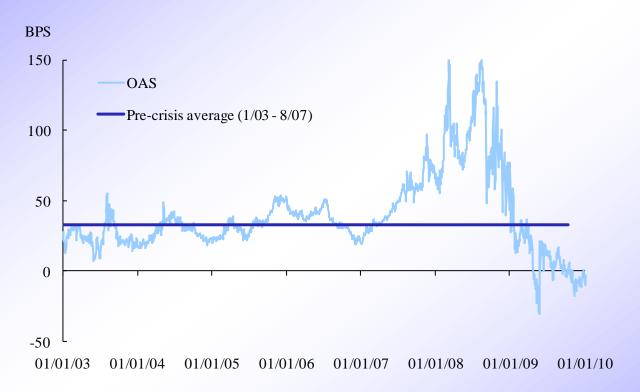


Source: Federal Reserve Bank of New York

Large Scale Asset Purchases (LSAPs)

- Began in December 2008; scheduled to end in Q1 2010.
- Included \$1 ¾ trillion in purchases of longer term securities
 - \$1 ½ trillion of mortgage backed securities
 - \$200 billion in Agency debt
 - \$300 billion of Treasury securities
- Intended to influence levels of longer term interest rates, and interest rate spreads in MBS markets
- Impact on rates is believed to result mostly from <u>holding</u> more longer term securities, not from <u>buying</u> securities (portfolio balance effects).

MBS Option-Adjusted Spread



Source: Barclays

Post-LSAP Portfolio

- Total outright holdings (including new purchases and Treasury securities held before LSAPs began) will be about \$2 \frac{1}{4}\$ trillion
 - Compared to about \$800 billion previously
- Total will include about \$1 ½ trillion of non-Treasury assets
- Most of these assets carry longer maturities

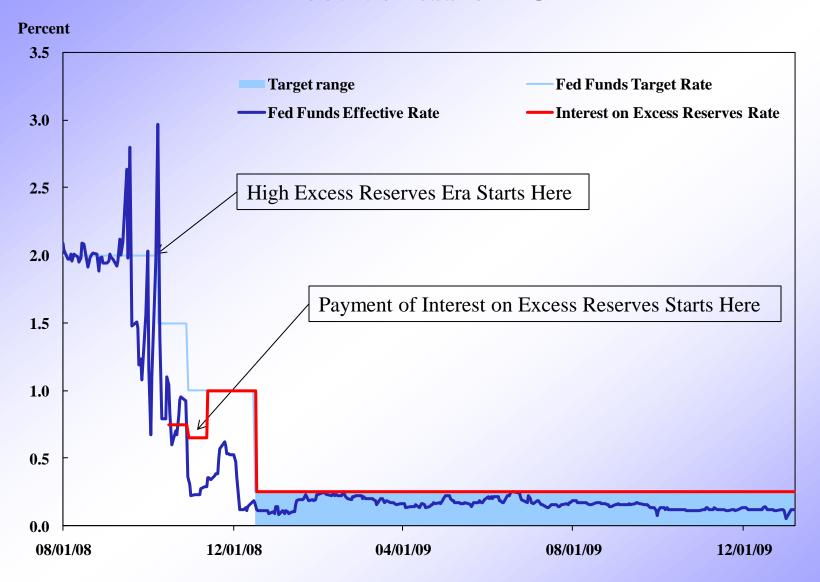
Long Run Portfolio Goals

- Return to previous size?
- Return to all Treasury holdings?
 - Composition of Treasury holdings too
- How quickly? Considerations include ...
 - Pace at which Committee wishes to undo the original LSAP effects
 - Pace at which market can absorb increased supply of securities without disruptions
- Tools for reducing outright holdings
 - Redemptions: slower pace
 - Sales: faster pace

Raising Short-term Interest Rates

- Fed will likely still have elevated balance sheet, and reserve levels, when time comes to raise short-term interest rates
- Interest on Excess Reserves (IOER) may allow Fed to control short-term rates even with large amounts of reserves
 - But there are questions about effectiveness
- To ensure effectiveness, FOMC could also drain reserves
 - Reverse RPs; Term deposits (TDs); Redemptions, and Sales
 - Have different impact on size of the Fed's balance sheet

Effectiveness of IOER



Source: Federal Reserve Board of Governors

Tactical Considerations for Using RRPs and TDs

- Developing and Testing New Operating Methods for RRPs and TDFs, including possible new counterparties
- Possible sequencing of RRPs/TDs, raising the IOER rate, and tightening policy by increasing the Fed funds rate target
 - Raise IOER rate when wish to tighten monetary policy, and then see if draining reserves is even necessary
 - Start draining reserves before raising the IOER rate and tightening monetary policy, just in case it is needed
 - Raise the IOER rate and start draining reserves at the same time.

Questions?