## **Survey of Consumer Expectations**

Note: Due to a data recording error in the "one-year-ahead commodity price change expectations" series, the data for this series has been revised going back to October 2020.

These charts show the comparison between the previous and revised data for the six individual subseries. *December 12, 2022* 

	O DOWNLOADS
AAIN SURVEY RESULTS	Commodity price change expectations
C INFLATION	
Inflation Expectations	Median one-year ahead point prediction
Inflation Uncertainty	
Probability of Different Inflation Outcomet	- Gas - Food - Medical care - College education - Rent - Go
Home Price Change Expectations	Percent
Home Price Change Uncertainty	https://www.newyorkfed.org/microeconomics/sce
Commodity Price Change Expectations	10 M
LABOR MARKET	* Andreas and Will WWW
O HOUSEHOLD FINANCE	Man man m M MIL
SURVEY MODULES	the state of the s
SCE CREDIT ACCESS	show how and
SCE HOUSEHOLD SPENDING SURVEY	• · · · · · · · · · · · · · · · · · · ·
SCE HOUSING	2014 2015 2016 2017 2018 2019 2020 2021 2022
SCE LABOR MARKET	Source, New York Ped Survey of Consumer Expectations
SCE PUBLIC POLICY SORVEY	

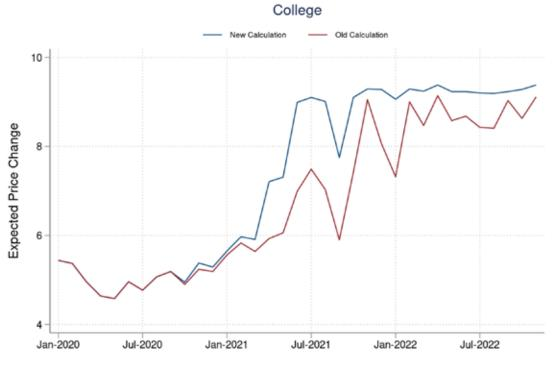
https://www.newyorkfed.org/microeconomics/sce

## **CENTER FOR MICROECONOMIC DATA**

New York Fed Economic Research https://www.newyorkfed.org/microeconomics/sce

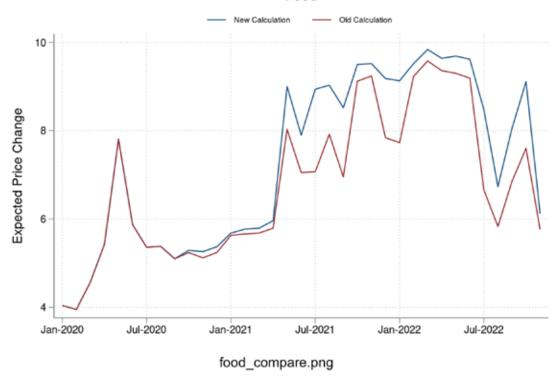
## **Survey of Consumer Expectations**



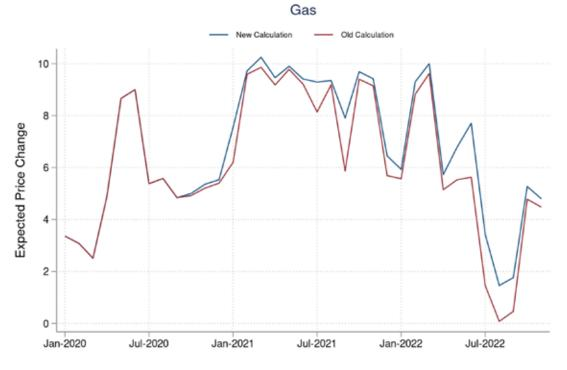


college\_compare.png

Food







gas\_compare.png



CENTER FOR MICROECONOMIC DATA



